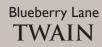
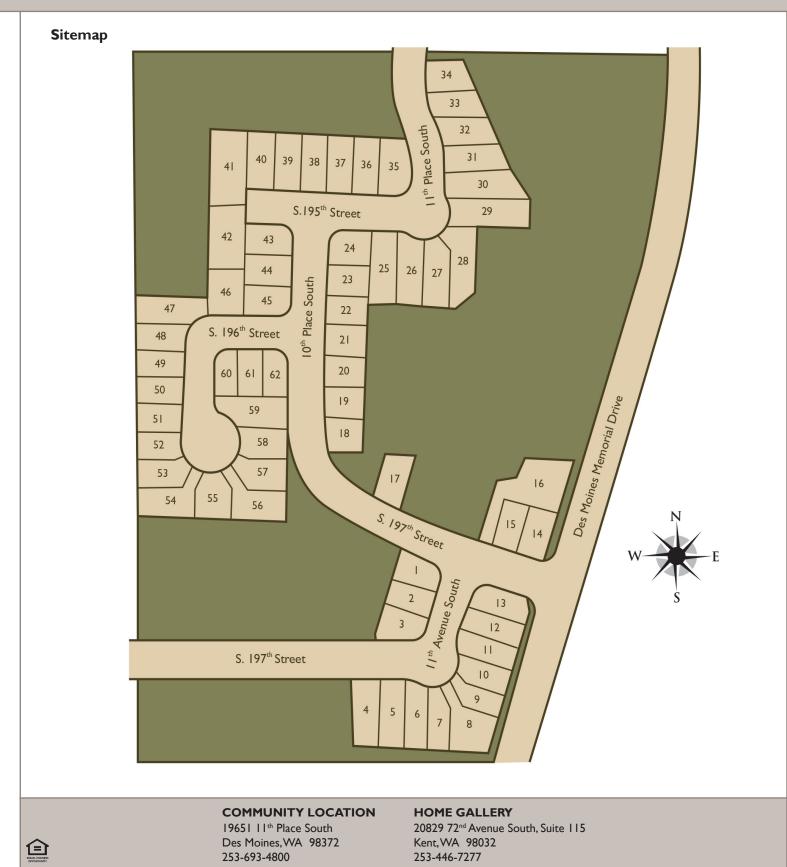
RICHMOND



Approx. square feet: 2,200 Stories: 2 Bedrooms: 4 Garage: 2-car Plan Number: W221

Blueberry Lane



Floorplans and renderings are conceptual drawings and may vary from actual plans and homes as built. Options and features may not be available on all homes and are subject to change without notice. Actual homes may vary from photos and/or drawings which show upgraded landscaping and may not represent the lowest-priced homes in the community. Features may include optional upgrades and may not be available on all homes. Square footage numbers are approximate and are subject to change without notice. Prices, specifications and availability subject to change without notice. ©2017 Richmond American Homes, Richmond American Homes of Washington, Inc. 01/18/2017



Elevation B

Available elevations:



Elevation B



Floorplans and renderings are conceptual drawings and may vary from actual plans and homes as built. Options and features may not be available on all homes and are subject to change without notice. Actual homes may vary from photos and/or drawings which show upgraded landscaping and may not represent the lowest-priced homes in the community. Features may include optional upgrades and may not be available on all homes. Square footage numbers are approximate and are subject to change without notice. Prices, specifications and availability subject to change without notice. ©2017 Richmond American Homes, Richmond American Homes of Washington, Inc. 01/18/2017

Approx. square feet: 2,200 Stories: 2 Bedrooms: 4 Garage: 2-car Plan Number: W221

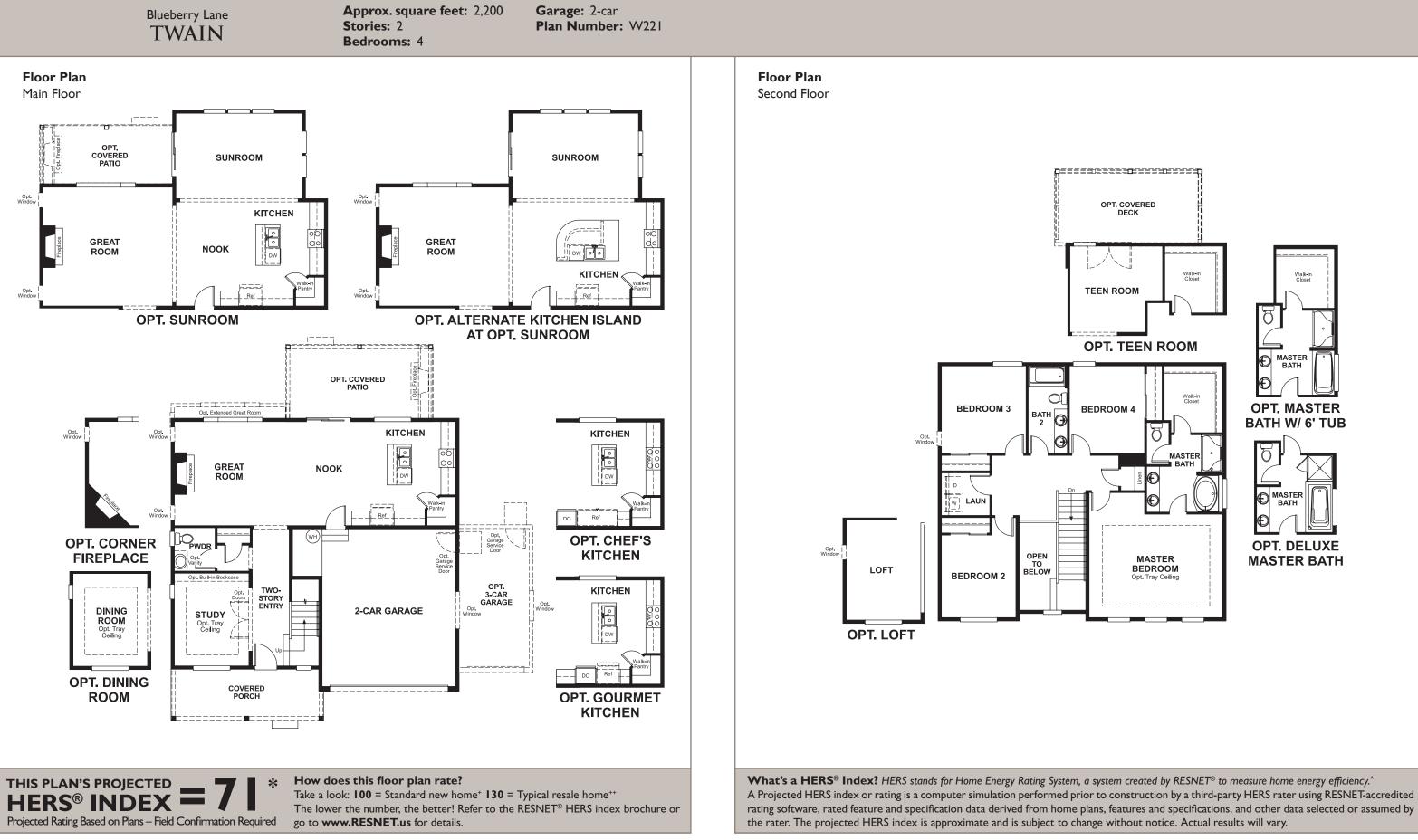
A covered front porch gives the Twain plan attractive curb appeal. The main floor offers a private study, a great room with a fireplace and a spacious kitchen with a center island, walk-in pantry and breakfast nook. Upstairs, the master suite features a large walk-in closet and three additional bedrooms provide ample space for rest and relaxation. Options for personalization include a gourmet or chef's kitchen, a sunroom, a deluxe master bath and a covered patio.



Elevation C

HOME GALLERY 20829 72nd Avenue South, Suite 115 Kent, WA 98032 253-446-7277

WRICHMOND



*This information is presented for education purposes only. The HERS index for a confirmed rating will be determined by a third-party HERS rater based on data gathered from on-site observations and, if required, testing of rated features for a home as featured, optioned, located, oriented and/or built. +Standard new home is based on the RESNET® Reference Home definition with a HERS® index of 100 (based on the 2006 International Energy Conservation Code).

++Typical resale home is based on the U.S. Department of Energy definition with a HERS® index of 130.

^RESNET® has developed the HERS® index to indicate the comparative efficiencies of homes. It is no guarantee that energy efficiencies will be achieved.