

THE ESTATES AT CAPELLA

THE DOMINIC

Approx. 2,510 sq. ft. | 3 to 4 bed | 2.5 bath | 2- to 3-car garage | Plan #T25B



ELEVATION C

ABOUT THE DOMINIC

From the charming courtyard and quiet study with optional French doors and built-in bookcase to the covered back patio with optional multi-slide doors, this inviting ranch plan is perfect for relaxing and entertaining. Also enjoy a spacious great room, a sunny kitchen with hardwood cabinets, granite countertops, two walk-in pantries and an inviting breakfast nook and a luxurious owner's suite with an optional deluxe bath. Other options for personalization include a gourmet kitchen, an extra bedroom in lieu of the bonus room and a side-entry garage.



ELEVATION A



ELEVATION B

COMMUNITY LOCATION:

The Estates at Capella | 10990 N. Hydrus Ave | Tucson, AZ 85742 | **520.498.4105**

DESIGN CENTER LOCATION:

Tucson Home GalleryTM | 3091 W. Ina Road | Tucson, AZ 85741 | **520.498.4112**

*This information is presented for educational purposes only. The HERS® index for a confirmed rating will be determined by a third-party HERS rater based on data gathered from on-site observations and, if required, testing of rated features for a home as featured, optioned, located, oriented and/or built.

**Standard new home is based on the RESNET® Reference Home definition with a HERS index of 100 (based on the 2006 International Energy Conservation Code).

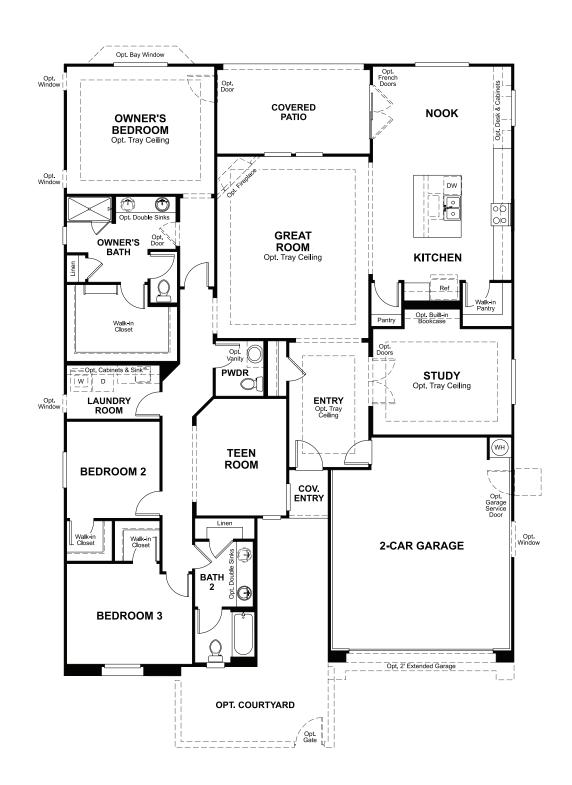
****Typical resale home is based on the U.S. Department of Energy definition with a HERS index of 130.

^RESNET has developed the HERS index to indicate the comparative efficiencies of homes. It is no guarantee that energy efficiencies will be achieved.



Floor plans and renderings are conceptual drawings and may vary from actual plans and homes as built. Options and features may not be available on all homes and are subject to change without notice. Actual homes may vary from photos and/or drawings which show upgraded landscaping and may not represent the lowest-priced homes in the community. Features may include optional upgrades and may not be available on all homes. Prices, specifications and availability are subject to change without notice. Square footage is approximate and subject to change without notice. Square footage is approximate and subject to change without notice. Square footage is approximate and subject to change without notice. Square footage is approximate and subject to change without notice. Square footage is approximate and subject to change without notice. Square footage is approximate and subject to change without notice. Square footage is approximate and subject to change without notice. Square footage is approximate and subject to change without notice. Square footage is approximate and subject to change without notice. Square footage is approximate and subject to change without notice. Square footage is approximate and subject to change without notice. Square footage is approximate and subject to change without notice. Square footage is approximate and subject to change without notice. Square footage is approximate and subject to change without notice. Square footage is approximate and subject to change without notice. Square footage is approximate and subject to change without notice. Square footage is approximate and subject to change without notice. Square footage is approximate and subject to change without notice. Square footage is approximate and subject to change without notice. Square footage is approximate and square footage

MAIN FLOOR MAIN-FLOOR OPTIONS





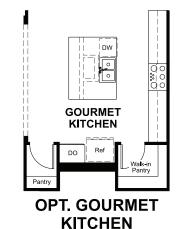
OPT. DELUXE OWNER'S BATH

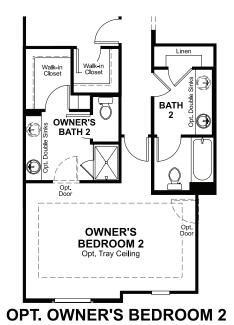


OPT. OWNER'S BATH WALK-IN SHOWER

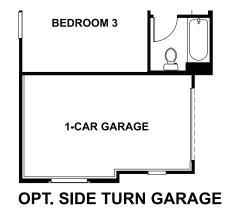












THIS PLAN'S PROJECTED HERS® INDEX Projected rating based on plans – field confirmation required How does this floor plan rate?

Take a look: **100** = standard new home** **130** = typical resale home*** The lower the number, the better! Refer to the RESNET® HERS index brochure or go to **RESNET.us** and **HERSindex.com**

What's a HERS® index? HERS stands for Home Energy Rating System, a system created by RESNET® to measure home energy efficiency.^ A projected HERS index or rating is a computer simulation performed prior to construction by a third-party HERS rater using RESNET-accredited rating software, rated feature and specification data derived from home plans, features and specifications, and other data selected or assumed by the rater. The projected HERS index is approximate and is subject to change without notice. Actual results will vary.